

Style That Works Better

**&** BARRIER FREE

# **DECORUM™ FloWise® 0.5 GPF** HIGH EFFICIENCY URINAL

**VITREOUS CHINA** 

# DECORUM™ FloWise® 0.5 GPF **HIGH EFFICIENCY URINAL**

- Sleek, modern, compact design
- Vitreous china
- High Efficiency (1.9 Lpf/0.5 gpf)
- Permanent EverClean® surface inhibits the growth of stain- and odor-causing bacteria, mold, and mildew on the surface
- Powerful washdown action
- 3/4" inlet spud
- Outlet connection threaded 2" inside (NPTF)
- Wall hanger
- Fixture only
- ADA compliant
- · Meets ANSI flush requirements at 0.5 GPF

☐ 6042.005 Top spud

☐ 6043.005 Back spud

## **Nominal Dimensions:**

338 x 356 x 459mm (13-1/4" x 14" x 18")

Recommended working pressure – between 20 psi at valve when flushing and 80 psi static

# **Compliance Certifications -**Meets or Exceeds the Following Specifications:

 ASME A112.19.2-2008/CSA B45.1-08 for Vitreous China Fixtures

#### To Be Specified:

- ☐ Color: ☐ White
- ☐ Flush Valve:

0.5 gpf Sensor-Operated:

- ☐ American Standard Selectronic® #6063.051.002 DC Powered (Top Spud)
- ☐ American Standard Selectronic® #6062.305.002 AC Powered (Back Spud)

0.5 gpf Manual:

☐ American Standard #6045.051.002 (Top Spud)



SEE REVERSE FOR ROUGHING-IN DIMENSIONS





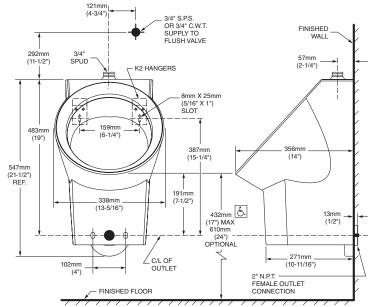


# **DECORUM™ FloWise® 0.5 GPF** HIGH EFFICIENCY URINAL

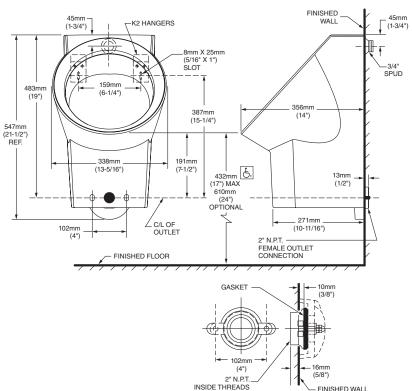
**VITREOUS CHINA** 

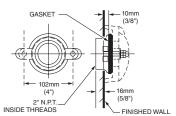
**BARRIER FREE** 

#### 6042.005 TOP SPUD



#### 6043.005 BACK SPUD





DETAIL OF OUTLET CONNECTION

#### NOTES:

FLUSH VALVE NOT INCLUDED WITH FIXTURE AND MUST BE ORDERED SEPARATELY. PROVIDE SUITABLE REINFORCEMENT FOR ALL WALL SUPPORTS.

**IMPORTANT:** Dimensions of fixtures are nominal and may vary within the range of tolerances established by ANSI Standard A112.19.2. These measurements are subject to change or cancellation. No responsibility is assumed for use of superseded or voided pages.



MEETS THE AMERICANS WITH DISABILITIES ACT GUIDELINES AND ANSI A117.1 ACCESSIBLE AND USEABLE BUILDINGS AND FACILITIES - CHECK LOCAL CODES.

• When installed so top of rim is 432mm (17") from finished floor.

FINISHED WALL

DETAIL OF OUTLET CONNECTION