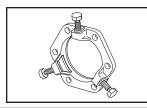
SUBMITTAL INFORMATION





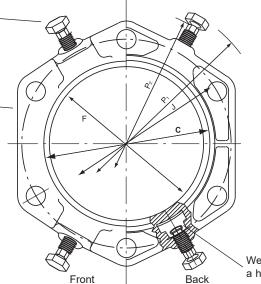
WEDGE ACTION SERIES 1400-D RETAINER GLAND FOR DUCTILE IRON PIPE

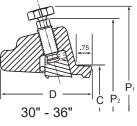
Ductile iron wedge activating screw, with the Auto-Tork break-away head design, ensures proper torque during installation.

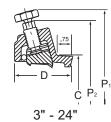
Gland body is of High Strength

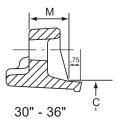
Gland body is of High Strength Ductile Iron per ASTM A536, Grade 65-45-12. Compatible _ with all mechanical joints conforming to ANSI / AWWA C111 / A21.11.

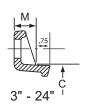












Wedges are ductile iron and heat treated to a hardness of 370 BHN minimum.

| Nom. Pipe Size | O.D. | CATALOG NUMBER | PRESSURE RATING (PSI) | No. of Wedges | APPROX. WEIGHT (LBS.) | P1* | P2** | С | D | F | М | J | ✓ SUBMITTED ITEM(S) |
|----------------------|-------|-------------------|-----------------------------|------------------|-----------------------------|-------|------|-------|------|-------|------|-------|---------------------|
| 3 | 3.96 | UFR1400-D-3-U | 350 | 2 | 6.0 | 11.04 | 9.06 | 4.84 | 2.65 | 4.06 | 0.68 | 6.19 | |
| 4 | 4.80 | UFR1400-D-4-U | 350 | 2 | 7.5 | 11.9 | 10.0 | 5.92 | 2.65 | 4.90 | 0.88 | 7.50 | |
| 6 | 6.90 | UFR1400-D-6-U | 350 | 3 | 11.0 | 14.0 | 12.1 | 8.02 | 2.65 | 7.00 | 0.88 | 9.50 | |
| 8 | 9.05 | UFR1400-D-8-U | 350 | 4 | 14.5 | 16.2 | 14.3 | 10.17 | 2.65 | 9.15 | 1.10 | 11.75 | |
| 10 | 11.10 | UFR1400-D-10-U | 350 | 6 | 23.0 | 18.2 | 16.3 | 12.22 | 2.75 | 11.20 | 1.10 | 14.00 | |
| 12 | 13.20 | UFR1400-D-12-U | 350 | 8 | 28.5 | 20.3 | 18.4 | 14.32 | 2.75 | 13.30 | 1.10 | 16.25 | |
| 14 | 15.30 | UFR1400-D-14-U | 350 | 10 | 46.0 | 22.9 | 20.9 | 16.40 | 3.00 | 15.50 | 1.50 | 18.75 | |
| 16 | 17.40 | UFR1400-D-16-U | 350 | 12 | 52.0 | 25.0 | 23.0 | 18.50 | 3.00 | 17.60 | 1.56 | 21.00 | |
| 18 | 19.50 | UFR1400-D-18-U | 250 | 12 | 69.0 | 28.1 | 25.8 | 20.60 | 3.05 | 19.70 | 1.65 | 23.25 | |
| 20 | 21.60 | UFR1400-D-20-U | 250 | 14 | 76.0 | 30.2 | 27.9 | 22.70 | 3.10 | 21.82 | 1.70 | 25.50 | |
| 24 | 25.80 | UFR1400-D-24-U | 250 | 16 | 90.0 | 34.4 | 32.1 | 26.90 | 3.20 | 26.04 | 1.85 | 30.00 | |
| 30 | 32.00 | ***UFR1400-D-30-U | 250 | 20 | 221.0 | 40.6 | 38.6 | 33.29 | 4.30 | 32.29 | 2.25 | 36.88 | |
| 36 | 38.30 | ***UFR1400-D-36-U | 250 | 24 | 260.0 | 46.9 | 44.9 | 39.59 | 4.50 | 38.62 | 2.25 | 43.75 | |

- * Maximum O.D. of gland on pipe before break-away heads have been removed (as received).
- ** Maximum O.D. of gland on pipe after wedges have been activated and break-away heads have been removed.
- *** 30 and 36" sizes include a Uni-Seal gasket.

FEATURES

- Eliminates the need of costly and time consuming concrete thrust blocks and corrosion susceptible steel tie rods
- "Auto-Tork" wedge activating screws assure proper installation
- · Wedges are contoured to fit the pipe
- · Gland, screws and segments are protected with black Armorguard e-coat
- 100% manufactured in the United States of America
- FM Approved (4"-12") and UL Listed (4"- 48")

The Ford Meter Box Company considers the information in this submittal form to be correct at the time of publication. Item and option availability, including specifications, are subject to change without notice. Please verify that your product information is current.



The Ford Meter Box Company, Inc.

P.O. Box 443, Wabash, Indiana U.S.A. 46992-0443 Phone: 260-563-3171 / Fax: 800-826-3487

Overseas Fax: 260-563-0167 www.fordmeterbox.com

08/03/16

Submitted By: