

Application

Zurn Wilkins model SXL is recommended for a variety of potable water service lines including residential and commercial domestic water or irrigation. They are also designed to protect delicate equipment such as regulators and backflow preventers by filtering sediment which could cause premature failure.

Standards Compliance

Meets the requirements of NSF/ANSI/CAN 61

Materials

Main valve body Access cover and plug Screens	Cast Bronze ASTM B 806 Cast Bronze ASTM B 806 20 Mesh Stainless Steel, 300 Series				
O-ring	Buna Nitrile				
Features Sizes: 3/8", 1/2", 3/4	.", 1", 11/4", 11/2", 2"				

2 1/2", 3" Temperature/pressure rating Threaded connections (FNPT) 2 1/2", 3" 180°F 300 psi WOG ANSI B1.20.1

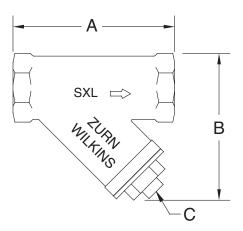
(Supplied with brass closure plug)

Dimensions & Weights (do not include pkg.)



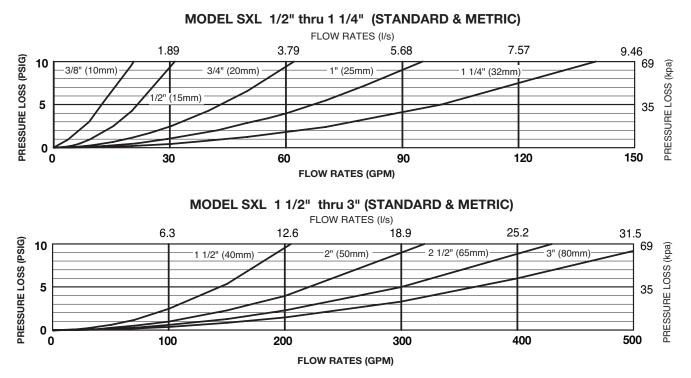
Options

 \Box C - with copper sweat connections (3/4" & 1")



MODEL SXL (NPT CONNECTION)									
91	75	DIMENSIONS (approximate)					WEIGHT		
SIZE		A		В		C	WEIGHT		
in.	mm	in.	mm	in.	mm	in.	lbs.	kg	
3/8	10	3 1/4	83	3	76	3/8 NPT	1	0.5	
1/2	15	3 1/4	83	3	76	3/8 NPT	1	0.5	
3/4	20	3 7/8	98	3 1/2	89	3/8 NPT	1 1/4	0.6	
1	25	4 1/2	114	4	102	1/2 NPT	1 3/4	0.8	
1 1/4	32	5 5/16	135	4 3/4	121	1/2 NPT	2 3/4	1.2	
1 1/2	40	6 5/16	160	5	127	1/2 NPT	31/2	1.6	
2	50	7 1/2	191	6	152	1/2 NPT	6	2.7	
2 1/2	65	9	229	7 1/2	191	1/2 NPT	9 1/4	4.2	
3	80	10	254	8 1/2	216	1/2 NPT	14	6.4	
MODEL SXLC (COPPER SWEAT CONNECTION)									
CI	76	DIMENSIONS (approximate)					WEIQUT		
SIZE		A		В		С	WEIGHT		
in.	mm	in.	mm	in.	mm	in.	lbs.	kg	
3/4	20	3 15/16	100	3 5/16	84	3/8 NPT	1	0.5	
1	25	5	127	3 15/16	100	1/2 NPT	1.5	0.7	

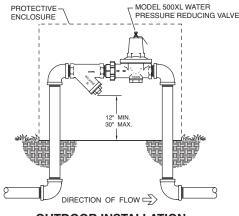
Rev. F Date: 03/21 Document No. STR-SXL Product No. Model SXL



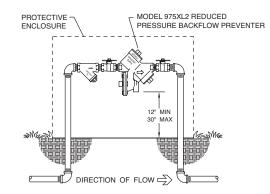
Typical Installation

Local codes shall govern installation requirements. Unless otherwise specified, the assembly shall be mounted in accordance with the latest edition of the Uniform Plumbing Code. If installed below grade, be certain adequate drainage is provided to prevent the device from being submerged. Horizontal installation with the strainer cap facing downward is the preferred installation orientation; however the strainer will provide protection in any orientation.

	Capacity thru Schedule 40 Pipe								
Pipe size	5 ft/sec	7.5 ft/sec	10 ft/sec	15 ft/sec					
1/8"	1	1	2	3					
1/4"	2	2	3	5					
3/8"	3	4	6	9					
1/2"	5	7	9	14					
3/4"	8	12	17	25					
1"	13	20	27	40					
1 1/4"	23	35	47	70					
1 1/2	32	48	63	95					
2"	52	78	105	167					



OUTDOOR INSTALLATION



OUTDOOR INSTALLATION

Specifications

The "Y" type strainer shall be a manufactured import certified to NSF/ANSI/CAN 61. The main body and cover shall be low lead cast bronze (ASTM B 806), the strainer screen shall be 20 mesh 300 series stainless steel and accessible for maintenance without removing the device from the line. The "Y" type strainer shall be a ZURN WILKINS Model SXL.