For Residential and Commercial Applications

Job Name	Contractor
	Approval
Job Location	
Engineer	Contractor's P.O. No.
Approval	Representative

LEAD FREE*

Series LFFBV-4, LFFBVS-4

2-Piece, Full Port, Brass Ball Valves

Sizes: 1/4" - 3" (8 - 80mm)

Series LFFBV-4, LFFBVS-4 2-Piece, Full Port, Brass Ball Valves are suitable for a full range of liquids and gases in residential and commercial applications.

These valves feature an adjustable packing for longer service life, a bottom loaded blow-out proof stem for safety, a fluorocarbon elastomer stem O-ring to prevent stem leaking at installation, and are rated to 600psi WOG/150psi WSP ½"-2" (8-50mm) and 400psi WOG/125psi WSP 2½"-3" (65-80mm). The LFFBV-4, LFFBVS-4 features Lead Free* construction to comply with Lead Free* installation requirements.

Features

- CSA approved threaded valves only 1/4" 3"
- Certified to NSF/ANSI Standard 61/8
- Metal-to-metal adapter body seal to eliminate adapter leaks after soldering
- Fluorocarbon elastomer stem O-ring prevents stem leaks
- Adjustable stem packing gland provides longer service life
- Bottom loaded blowout proof stem
- PTFE stem packing seal and seats
- Machined chrome-plated Lead Free brass ball
- Complies with MSS-SP-110


Models

LFFBV-4 $\frac{1}{4}$ " - 3" (8 - 80mm) threaded end connections LFFBVS-4 $\frac{1}{2}$ " - 3" (15 - 80mm) solder end connections**

Specifications

Approved valves shall be 2-piece full port design constructed of a forged Lead Free copper silicon cast alloy body and end adapter. Lead Free* 2-Piece, Full Port, Brass Ball Valves shall be constructed using Lead Free* materials. Lead Free* valves shall comply with state codes and standards, where applicable, requiring reduced lead content. Seats and stem packing shall be PTFE. Stem to be bottom-loaded, blowout proof design with a fluorocarbon elastomer O-ring to prevent stem leakage.

Valves required to have an adjustable packing gland and chrome-plated brass ball. Threaded valves ½" − 3" shall be CSA approved to ½ psig and 5 psig and certified to NSF/ANSI Standard 61/8 by NSF. Solder valves also required to be certified by NSF to NSF/ANSI Standard 61/8. Valve sizes ¼" − 2" pressure rated to 600 psi WOG and 150 psi WSP. Valve sizes 2 ½" − 3" pressure rated to 400 psi WOG and 125 WSP. Valves specified are Watts Series LFFBV-4 or LFFBVS-4.



Approvals

1/4" – 3" LFFBV-4
1/2" – 3" LFFBVS-4
Certified to NSF/ANSI Standard 61-G
Domestic cold water at 73°F



Gas Approvals (Threaded Valves Only)

 $\frac{1}{4}$ " - 3

CSA ½ psig, 5 psig @ -40°F to 125°F



Pressure — Temperature

Temperature Range: -40°F to 400°F (-40°C to 204°C)

Pressure Rating: 1/4"-2" (8-50mm)

600psi (41.4 bar) WOG non-shock

150psi (10.3 bar) WSP

2½"-3" (65-80mm)

400psi (27.6 bar) WOG non-shock

125psi (8.6 bar) WSP

Installation Information

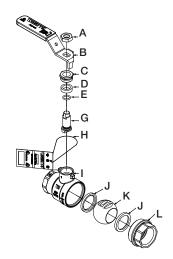
Apply heat with the flame directed **AWAY** from the center of the valve body. Excessive heat can harm the seats. After soldering, the packing nut may have to be tightened.

*The wetted surface of this product contacted by consumable water contains less than 0.25% of lead by weight.

**This valve is designed to be soft soldered into lines without disassembly, using a low temperature solder to 420°F (216°C). Higher temperature solders may damage the seat material.



Materials



A. Handle Nut B. Handle Assembly

C. Packing Nut
D. Stem Packing

E. O-Ring G. Stem

H. Tag I. Body J. Seats

K. BallL. Adaptor

Zinc plated carbon steel Zinc plated carbon steel with vinyl insulator

Brass

Virgin PTFE

Fluorocarbon elastomer (FKM)

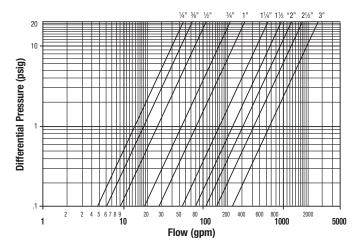
Machined Brass

Cardboard, Mylar coated both sides Forged Lead Free* copper silicon alloy

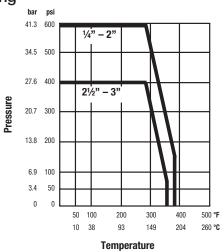
Virgin PTFE

Chrome plated Lead Free* brass Forged Lead Free* copper silicon alloy

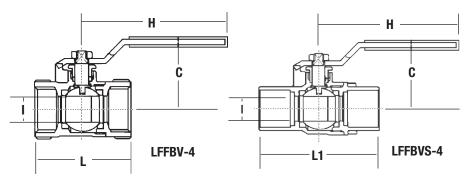
Flow Curves



Valve Seat Rating



Dimensions-Weights



SIZE (DN) DIMENSIONS												WEIGHT			
		С		Н		I		L		L1		FBV-4		FBVS-4	
in.	mm	in.	mm	in.	mm	in.	mm	in.	mm	in.	mm	lbs.	kg.	lbs.	kg
1/4	8	1 ¹³ ⁄ ₁₆	46	37/16	87	7/16	11	13/4	45	_	_	0.4	0.16	_	
3/8	10	1 ¹³ ⁄ ₁₆	46	37/16	87	1/2	13	13/4	44.7	_	_	0.4	0.17	_	_
1/2	15	1 ¹³ ⁄ ₁₆	46	37/16	87	1/2	13	2	50	21/16	53	0.4	0.18	0.4	0.16
3/4	20	21/16	53	3 ¹⁵ / ₁₆	101	11/16	18	21/4	57	25/8	67	0.6	0.27	0.5	0.24
1	25	27/16	62	41/4	108	¹⁵ ⁄ ₁₆	24	2 ¹³ ⁄ ₁₆	71	34/16	83	1.1	0.49	1.0	0.44
11/4	32	21/2	64	41/4	108	1 3⁄16	31	31//8	80	311/16	93	1.5	0.68	1.4	0.64
11/2	40	3	76	5 ⁵ ⁄ ₁₆	135	1 ½16	37	37/16	88	4 ³ ⁄ ₁₆	107	2.3	1.06	2.1	0.95
_ 2	50	31/2	89	6	153	2	51	41//8	105	5 5⁄16	135	3.7	1.69	3.8	1.74
21/2	65	41/16	104	7%	188	21/2	64	5 ⁵ ⁄ ₁₆	134	6 ³ ⁄ ₁₆	158	7.9	3.57	7.2	3.27
_ 3	80	41/2	114	73/4	197	3	76	61//8	155	71/4	184	11.8	5.37	11.0	4.99



A Watts Water Technologies Company

USA: Tel: (978) 689-6066 • Fax: (978) 975-8350 • Watts.com **Canada:** Tel: (905) 332-4090 • Fax: (905) 332-7068 • Watts.ca

Latin America: Tel: (52) 81-1001-8600 • Fax: (52) 81-8000-7091 • Watts.com