

TABLE OF CONTENTS



RV

Selkirk RV round vent pipe is a Listed Type "B"gas vent pipe. Lengths available range from 6" to 5' feet. Its adjustable fittings and standard short lengths eliminate all cutting, fitting and special engineering. An improved joint design provides for a rapid and secure connection in seconds. The use of our "LockTab" feature gives installers the option of engaging this tab instead of using sheet metal screws.



OVAL

OVAL VENT PIPE 4", 5" AND 6"......8-10

Selkirk oval vent pipe, sizes 4", 5" and 6" provides the venting capacity of 4", 5" and 6" round vent pipe. 4" is Listed for both Type "B", and Type "BW", use/installation in a 2 x 4 and 2 x 6 wall. 6" is Listed for Type "B" use/installation in a 2 x 6 wall. 6" is Listed for Type "B" use/installation in a 2 x 6 wall.



DWC/EFC

Selkirk EFC Expandable Wall Flexible Gas Vent pipe is available in 3" and 4" diameters in 1-3' and 2-5' lengths. Selkirk DWC Double Wall Flexible Gas Vent pipe is available in 3", 4", 8 5" diameters in 2', 3', 4', 8 5' lengths designed for easy connection to standard Type B Gas Vent. DWC is now Listed for use as a "segment" of an unenclosed Type B gas vent system and has full safety certification for use in conditioned and/or unconditioned attics and crawl spaces. DWC can simplify alignment of most installations by enabling a quick and easy offset between sections of rigid gas vent.



FLEXI-LINER

Available in 25' and 35' lengths, 3" to 8" diameters - 15' kits also available in 3", 4" and 5" diameters. Flexi-Liner kits include Flexi-Length, Round Top (RV), Flashing with 3" collar and Mortar Guard.

RUGGED CONSTRUCTION

Strong, durable galvanized steel outer pipe has internal spacing beads to assure a uniform insulating air space between pipe walls. Each end is die formed to assure uniform sizing for strong, easy to connect joints which resist wasteful handling and shipping damage.

The inner aluminum pipe is attached to the outer pipe at only one end. This arrangement allows for differential expansion between the two pipes, eliminating operational noises.

ASSURED SAFETY

The double wall (pipe within a pipe) construction with its built-in air space, provides permanent insulation and keeps the inner pipe hot and the outer pipe relatively cool. Such construction creates quick, strong vent action and eliminates condensation in the pipe or overheating of nearby enclosure surfaces.

With special factory supplied parts, 4" WV oval pipe can be installed at less than one inch clearance to combustible surfaces as a Type B-W vent for recessed wall furnaces or as a Type "B" vent through 2 x 4 walls

FULLY TESTED AND LISTED

Selkirk Gas Vent pipe and fittings have been tested and listed per UL 441 for installation as Type "B" and B-W gas vents to be installed in single and multi-story buildings in accordance with the standards of The National Fire Protection Association NFPA54 and NFPA211.

They must be enclosed in occupied portions of a building. When the enclosure is made of combustible material, sizes 3" - 8" diameter pipe must have 1" clearance. Refer to Selkirk illustrated installation instructions for proper procedures.

WARNING

The products in this catalog are only for use on approved gas burning equipment. Do not use any gas vent on oil or woodburning appliances. These fuels can produce temperatures which may damage the gas vent with resulting hazard to both life and property. These gas vents are not suitable for use when sealed, pressure type, or leakproof systems are called for. For residential "high efficiency" gas burning appliances, which may need sealed systems, Type "B" vents may be used only if allowed by the appliance manufacturer's installation instructions.

SPECIFICATIONS FOR VENTING APPROVED GAS BURNING APPLIANCES WITH TYPE "B" GAS VENT PIPE

The gas vent system shall be so engineered and constructed as to develop a positive flow adequate to exhaust all flue gases to outside atmosphere, without condensation within the vent or spillage at any appliance draft hood.

All flue-gas carrying parts of the vent system shall be Selkirk Type B double-wall gas vent piping, and such piping shall be continuous from the appliances' outlets into the Selkirk vent top of housing.

Selkirk gas vent piping shall be installed in full compliance with the terms of its Underwriters' Laboratories, Inc. Listing, with the manufacturer's installation instructions, and with nationally recognized building codes representing good practice for such installations.

1.800.433.6341



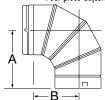
RV 3" THROUGH 8"

ELBOWS, TEES AND WYES

90° Adjustable Elbow

- Used when an offset is required to avoid obstructions such as rafters, joists and other construction obstacles
- Used to orient pipe between vertical and horizontal orientation
- Four piece adjustable elbow twists for easy offsets





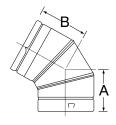
Size	Product No.	Part No.	а	b
3"	103230	3RV-90	6%"	411/16"
4"	104230	4RV-90	6%"	411/16"
5"	105230	5RV-90	6%"	411/16"
6"	106230	6RV-90	6%"	411/16"
7"	107230	7RV-90	8"	61/2"
8"	108230	8RV-90	81/4"	63/4"
NOTE:	3", 4", 5", 6	" — 90° Elbow	- Four Go	re

NOTE: 3", 4", 5", 6" — 90° Elbow - Four Gore 7". 8" — 90° Elbow - Three Gore

45°/60° ADJUSTABLE ELBOW

- Used when an offset is required to avoid obstructions such as rafters, joists and other construction obstacles
- Three piece adjustable elbow twists for easy offsets





45°/60° Adjustable Elbow

Size	Product No.	Part No.	Outer	а	b	
3"	103222	3RV-EL45/60	31/2"	43/8"	411/16"	
4"	104222	4RV-EL45/60	41/2"	43/8"	411/16"	
5"	105222	5RV-EL45/60	51/2"	43/8"	411/16"	
6"	106222	6RV-EL45/60	61/2"	43/8"	411/16"	

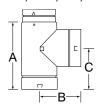
45° Adjustable Elbow

	Product No.			а	b
7"	107215	7RV-45	71/2"	33/16"	71/2"
8"	108215	8RV-45	81/2"	31/4"	81/2"

STANDARD TEE

- Used to transition system from horizontal to vertical orientation
- Provides easy access for inspection and maintenance
- Tee Cap sold separately





Size	Product No.	Part No.	0	b	C	
3"	103100	3RV-TS	65/8"	41/4"	41/4"	
4"	104100	4RV-TS	81/2"	43/4"	5"	
5"	105100	5RV-TS	91/2"	51/4"	51/2"	
6"	106100	6RV-TS	101/2"	5¾"	6"	
7"	107100	7RV-TS	11½"	61/4"	61/2"	
8"	108100	8RV-TS	12½"	6¾"	7"	

REDUCTION TEE

Size	Product No.	Part No.	а	b
4" to 3"	104103	4RV-T3	81/2"	43/4"
5" to 3"	105103	5RV-T3	91/2"	51/4"
5" to 4"	105104	5RV-T4	91/2"	51/4"
6" to 3"	106103	6RV-T3	101/2"	5¾"
6" to 4"	106104	6RV-T4	101/2"	53/4"
6" to 5"	106105	6RV-T5	101/2"	5¾"
7" to 4"	107104	7RV-T4	1111/2"	61/4"
7" to 5"	107106	7RV-T5	111/2"	61/4"
8" to 4"	108104	8RV-T4	121/2"	63/4"
8" to 6"	108106	8RV-T6	121/2"	6¾"

TEE CAP

- Used at bottom of Tee $\,$
- Removable for easy system maintenance



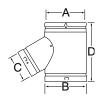


Size	Product No.	Part No.
3"	103180	3RV-TC
4"	104180	4RV-TC
5"	105180	5RV-TC
6"	106180	6RV-TC
7"	107180	7RV-TC
8"	108180	8RV-TC

FIXED WYE

- Used to transition system from horizontal to vertical orientation
- Provides better flue gas flow than a traditional Tee





Size	Product No.	Part No.	а	b	C	d
4" x 3"	104133	4RV-3FY	4"	4"	3"	10"
4" x 4"	104134	4RV-4FY	4"	4"	4"	10"
5" x 3"	105133	5RV-3FY	5"	5"	3"	10"
5" x 4"	105134	5RV-4FY	5"	5"	4"	10"
5" x 4" x 3"	1051343	5RV4-3FY	5"	4"	3"	11.5"
5" x 4" x 4"	1051344	5RV4-4FY	5"	4"	4"	11.5"
6" x 3"	106133	6RV-3FY	6"	6"	3"	11"
6" x 4"	106134	6RV-4FY	6"	6"	4"	11"
6" x 5"	106135	6RV-5FY	6"	6"	5"	11"