Media Specifications

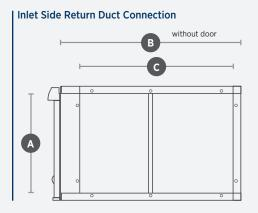
REPLACEMENT MEDIA						
Media No.	o. Used with Aprilaire Air Cleaner Models Nominal Size (in		Static Pressure Drop (in. w.c.) @ 1200 CFM	Maximum Airflow Capacity (in CFM)		
501	5000	16" x 25"	0.14	2000		
113	1110	16" x 20"	0.29	1200		
213	1210, 1620, 2210, 3210, 4200*	20" x 25"	0.15	2000		
313	1310, 2310, 3310, 4300*	20" x 20"	0.23	1200		
413	1410, 1610, 2410, 3410, 4400*	16" x 25"	0.17	2000		
513	1510	31" x 28"	0.07	3000		
110	1110	16" x 20"	0.20	1200		
210	1210, 1620, 2210, 3210, 4200*	20" x 25"	0.11	2000		
310	1310, 2310, 3310, 4300*	20" x 20"	0.19	1200		
410	1410, 1610, 2410, 3410, 4400*	16" x 25"	0.12	2000		
510	1510	31" x 28"	0.05	3000		
201	2200 Space-Gard, 2200 Aprilaire	20" x 25"	0.14	2000		
401	2400 Space-Gard, 2400 Aprilaire	16" x 25"	0.14	2000		

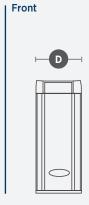
UPGRADE KITS					
Media No.	Used With Space-Gard & Aprilaire Air Cleaner Models	Nominal Size (in inches)	Included Media	Static Pressure Drop (in. w.c.) @ 1200 CFM	Maximum Airflow Capacity* (in CFM)
1213	2200*	20" x 25"	213	0.15	2000
1413	2400*	16" x 25"	413	0.17	2000

REMOVAL EFFICIENCY (Based on Particle Size)					
	0.3-1.0 Microns	1.0-3.0 Microns	3.0-10 Microns		
EAC	89%	95%	98%		
MERV 13	63%	88%	93%		
MERV 11	37%	67%	92%		
MERV 10	22%	56%	92%		

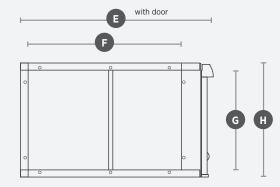
1000 Series whole-home air cleaner

1000 SERIES SPECIFICATIONS AND SIZING SUMMARY					
Model	Nominal Size	Shipping Weight	Replacement Media		
			Ships With	Upgrade To	
1110	16" x 20"	13 lbs.	Model 110	Model 113	
1210	20" x 25"	18 lbs.	Model 210	Model 213	
1310	20" x 20"	15 lbs.	Model 310	Model 313	
1410	16" x 25"	17 lbs.	Model 410	Model 413	





Outlet Side Furnace Connection



Dim.	Description	Model				
		1110	1210	1310	1410	
Α	Inlet Opening Height	15 1/16" (392mm)	193/4" (502mm)	18 1/16" (459mm)	15 1/6" (392mm)	
В	Outer Housing Depth without Door	201/16" (509.5mm)	25¾" (645mm)	20 1/16" (509.5mm)	281/16" (713mm)	
С	Inlet Opening Width	173%" (441mm)	21¾6" (538mm)	15 %" (403mm)	23 %" (606mm)	
D	Unit Width	63/4" (171mm)	6¾" (171mm)	63/4" (171mm)	6¾" (171mm)	
E	Outer Housing Depth with Door	221/16" (560mm)	27¾" (695mm)	221/16" (560mm)	30 1/6" (763mm)	
F	Outlet Opening Width	17 ¾" (441mm)	21¾6" (538mm)	15 %" (403mm)	23 %" (606mm)	
G	Outlet Opening Height	15 7/16" (392mm)	193/4" (502mm)	18 1/16" (459mm)	15 1/16" (392mm)	
Н	Unit Height	17¾" (451mm)	22 1/16" (560mm)	20 ¾" (518mm)	17 ¾" (451mm)	



With multiple sizes and narrow profile, Aprilaire has the right solution for any application, including new installs, system replacements or add-ons.

Protect equipment, reduce callbacks and grow revenue with our patented media.

FEATURES

- + Ships with MERV 11 filter
- + Can be upgraded to MERV 13 filter with simple media change
- + Minimal maintenance required simply replace media annually
- + Made of corrosion-resistant heavy gauge galvanized steel
- + Proprietary door design and Self-Seal™ media virtually eliminates air bypass, delivering MERV performance as rated
- + UL classified cabinet and media
- + Load rated up to 400 lbs.
- + 5-year warranty on cabinet from date of installation

BENEFITS

- + Offers equipment protection from dust buildup
- + Assured equipment performance
- + Media revenue HVAC channel only
- + Superior performance over one inch panel filters and four inch cartridge filters