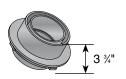
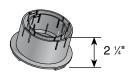
CATCH BASINS

Catch Basin Universal Outlets

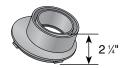
Universal Outlets and Adapters allow you to quickly connect to 3"-12" drain pipes to accommodate the needs of any job. They offer greater flexibility during install saving time and money.



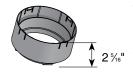
| Part | t No. | Description | Color | Pkg. Qty. | Wt. Ea. (lbs.) | Product Class | Specifications |
|------|-------|--|-------|--------------|-------------------|------------------|---------------------------|
| 124 | 12 | 3" & 4" Universal Outlet w/4" Spigot | Black | 20 | 0.74 | 10ND | 3" & 4" Universal Outlet. |
| | | Fits 3" & 4" Corrugated Pipe, 3" & 4" Sewer and Drain Pipe, 4" Sch. 40 Pipe, 4" Triple Wall Pipe. Allows for adjusting inlet height. Use with 9", 12", 18" and 24" Catch Basin Series. Use with 24" Catch Basin also requires #2410 Adapter. | | | | | Styrene. |



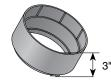
| Part No. | Description | Color | Pkg. Qty. | Wt. Ea. (lbs.) | Product Class | Specifications |
|----------|---|-------|--------------|-------------------|------------------|----------------------------|
| 1243 | 3" & 4" Universal Locking Outlet* | Black | 20 | 0.60 | 10ND | 3" & 4" Patented Universal |
| | Fits 3" & 4" Corrugated Pipe, 3" & 4" Sewer and Drain Pipe, 4" Sch. 40 Pipe and 3" & 4" Triple Wall Pipe. Use with 9", 12", 18" and 24" Catch Basin Series and #930, #1230, #1830 and #2410 Adapters. Use with 24" Catch Basin also requires #2410 Adapter. | | | | | Locking Outlet. Styrene. |
| | *New Locking Outlet snaps on to most 3" and 4" co | | | | | |



| Part No. | Description | Color | Pkg. Qty. | Wt. Ea. (lbs.) | Product Class | Specifications |
|----------|--|-------|--------------|-------------------|------------------|--------------------------|
| 1245 | 3" & 4" Offset Universal Outlet | Black | 20 | 0.50 | 10ND | 3" & 4" Offset Universal |
| | Fits 3" & 4" Corrugated Pipe, 3" & 4" Sewer and Drain Pipe, 4" Sch. 40 Pipe, 4" Triple Wall Pipe. Allows for adjusting inlet height. Use with 9", 12", 18" and 24" Catch Basin Series. Use with 24" Catch Basin also requires #2410 Adapter. | | | | | Outlet. Styrene. |



| Part No. | Description | Color | Pkg. Qty. | Wt. Ea. (lbs.) | Product Class | Specifications |
|----------|--|-------|--------------|-------------------|------------------|------------------------------|
| 1266 | 6" Universal Locking Outlet* | Black | 20 | 0.55 | 10ND | 6" Universal Locking Outlet. |
| | Fits 6" Sewer and Drain Pipe, 6" Corrugated Pipe. Use with 9", 12", 18" and 24" Catch Basin Series and #930, #1230 and #1830 Low-Profile Adapters. Use with 24" Catch Basin also requires #2410 Adapter. *New, improved Locking Outlet snaps on to most 6" corrugated pipe. | | | | | Styrene. |



| Part No. | Description | | Pkg. Qty. | Wt. Ea. (lbs.) | Product Class | Specifications |
|--|---------------------|-------|--------------|-------------------|------------------|----------------------|
| 1888 | 8" Universal Outlet | Black | 8 | 1.05 | 10ND | 8" Universal Outlet. |
| Fits 8" Sewer and Drain Pipe, 8" Corrugated Pipe. Use with 18" and 24" Catch Basin Series. Use with 24" Catch Basin also requires #2410 Adapter. | | | | | Styrene. | |



| Part No. | Description | Color | Pkg. Qty. | Wt. Ea. (lbs.) | Product Class | Specifications |
|----------|---|----------|--------------|-------------------|------------------|------------------------------|
| 1889 | 8" Offset Universal Adapter | Black | 10 | 0.74 | 10ND | 8" Offset Universal Adapter. |
| | Fits 8" Sewer and Drain Pipe, 8" Corrugated Pipe. U (except 1800 and 1804). | Styrene. | | | | |



| | Part No. | Description | Color | Qty. | (lbs.) | Class | Specifications |
|-----------|----------|--|-------|------|--------|-------|----------------------------|
| | 2410 | 10" & 12" Universal Adapter | Black | 1 | 4.20 | 10ND | 10"/12" Universal Adapter. |
| ;" | | Includes #1890 (comes pre-inserted). Fits 10" and 12" Sewer and Drain Pipe; 10" and 12" Dual Wall Corrugated Pipe; 12" Single Wall Corrugated Pipe (does not fit 10" Single Wall Corrugated Pipe). Reduces opening to fit most 3" to 8" adapters above (all except #1889) for use with 3", 4", 6" and 8" Sewer and Drain Pipe; 3", 4", 6" and 8" Corrugated Pipe; and 4" Sch. 40 Pipe (select corresponding adapter above). Use with 24" Catch Basin Series. | | | | | HDPE. |



| Part No. | Description | | Pkg. Qty. | | Product Class | Specifications |
|----------|---------------------------|-------|--------------|------|------------------|--------------------------|
| 1206 | 6" Universal Adapter Plug | Black | 20 | 0.35 | 10ND | Universal Plug. Styrene. |