Lever Bypass Single Position

320 Amps | 4 Terminals | Ringless

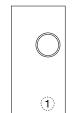
320 AMP LEVER BYPASS SOCKETS



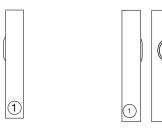


U4702-X

1.3 1.1 4702

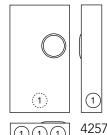


1797



U1797-O-K3L-K2L

U4257-X



320 Amps | 4 Terminals | Ringless | Lever Bypass | Single Position

Catalog Number	Terminals	Service	Hub	Connectors CU/AL		D	Dimensions			Knockouts		
				Line	Load	Bypass	D"	W"	Н"	1	2	3
U4702-X	4	ОН	C.P.	%"x16 Studs	¾"x16 Studs	Lever	47/8	15	281/4	3	1/4,1/2	1/4
U1797-O-K3L-K2L	4	UG	Blank	(1) #4-600 or (2) 1/0-250	Twin #6-350	Lever	47/8	15	30	3	1/4,1/2	1/4
U6047-O-K3L-K2L	4	UG	Blank	(1) #4-600 or (2) 1/0-250	Twin #6-350	Lever	47/8	15	30	3	1/4,1/2	1/4
U4257-X	4	UG	C.P.	%"x16 Studs	¾"x16 Studs	Lever	6½	19	341//8	4	1/4,1/2	_

Notes

- Hubs: For proper hub selection, see the hub suffix chart on the accessories page.
- Lever Bypass: The lever supplies clamping action and operates bypass device.
- Fifth Terminal: For field installed fifth terminal, order K3865.
- Isolated Neutral: For field-installed isolated neutral, order K5979 for U4702, K5978 for U1797 and U6047, and K5977 for U4257.
- **Connectors:** Studded products are supplied with %"-16 hex head nuts with Belleville washers. For connector lug kits, order as extra from chart in accessories section. Separate lug kits are required for line and load.
- U6047-O-K3L-K2L: This unit is a right-side wireway design.



