MTI BASICS® TUBS

MBIS6036

Integral-Skirted Tub 59.875" x 36" x 20"

70:070 X 00 X 20

Installation: Alcove

GENERAL SPECIFICATIONS:

MaterialAcrylicPlumbed Weight135 lbs / 61 kgSoaker Weight115 lbs / 52 kgAverage Fill31 gal to above jet level

Maximum Fill 61 gal to overflow


NOTE: Filling this tub to the maximum may require an above average size or dedicated water heater

ELECTRICAL SPECIFICATIONS:

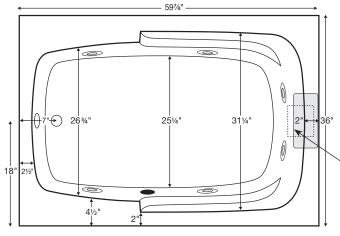
Required Electrical Service
Air Bath or Whirlpool
Whirlpool with Inline Heater
Soaker with Inline Heater
Air Bath with Inline Heater
Air Bath with Inline Heater
CSA Certified C/US; ANSI Z124.1 for plastic tubs and ANSI 112.19.7 for

whirlpool components

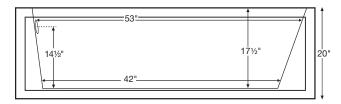
Model MTXXXX
Made in USA
Complies with
ANSI Z124.1-1995
CSA Certified C/US



Features integral front skirting, armrests & tile flange on 3 sides.



Shown with Whirlpool Package.



Available with left- or right-hand drain location. Must specify on order.



front view of tub with non-removable front panel*
*Note: when ordered with an air bath or whirlpool, panel is removable.

PACKAGES AND OPTIONS

Hydrotherapy Package	Package Contents	Part #
Soaker	soaking bath - no jets; integral front skirting, 3-sided integral tile flange, textured bottom, pre-leveled foam base	MBSIS6036
Whirlpool	6 point-massage jets, 1-bhp pump, integral front skirting, 3-sided integral tile flange, textured bottom, pre-leveled foam base	MBWIS6036
Air Bath	12 air jets, heated air blower, integral front skirting, 3-sided integral tile flange, textured bottom, pre-leveled foam base	MBAIS6036

OPTIONS

Standard Colors - White

Color Upgrade - Biscuit (MTISCOLOR)

Quick Ship - reduces lead time - call for availability

Inline Heater - Whirlpool (HTRMTIS)

Inline Heater with Pump - Soaker or Air Bath (MBHTISOAK) Lift & Turn Drain Kit -

Chrome (MBWOC); Brushed Nickel (MBWOBN), White (MBWOW)

IMPORTANT INFORMATION

- Before ordering or installing, please consider future access to equipment.
- Jet, pump & blower locations are predetermined and cannot be changed.
- Suction and control locations may vary.
- Options listed cannot be combined with Designer Collection options.
- · Specifications and configurations are subject to change without notice.
- Measurements are ±1/2" and are subject to change without notice.
- Measurements herein supersede all others published prior to publication date shown below.

