### **SPECIFICATION SHEET**



MEDIA AIR CLEANERS MODELS 2210/2410 (replaces 2200/2400)

- The Model 2210/2410 is a whole house air cleaner.
- Permanently traps and removes 93% of pollen-sized particles (5.0 microns).
- Traps and permanently removes 91% of moldand spore-sized particles (3.0 microns).
- Recommended air flow is up to 2000 cfm.
- Resistance with a new media ranges from 0.06" w.c. at 800 cfm to 0.27" w.c. at 2000 cfm.
- Unit operation is completely silent.
- The only maintenance required is replacement of the disposable media.



- Replacement Media is #213 for the 2210, and #413 for the 2410.
- Outer housing is heavy gauge, preassembled galvanized steel, with an electrostatic painted finish.
- Door is attached with two sturdy spring steel clips and four alignment tabs for easy closure.
- Warranted for five (5) years from the date of installation to be free from defects in materials or workmanship, except, however, for the disposable media.
- UL classified.



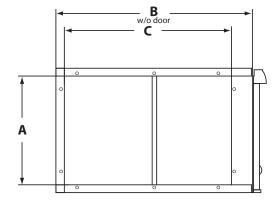
#### 2210/2410 UNITS

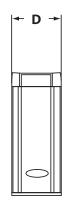
#### 213/413 UPGRADE MEDIA

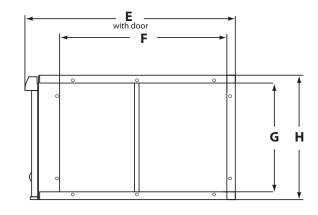
PRODUCT SPECIFICATIONS				PRODUCT SPECIFICATIONS			
MEDIA AIR CLEANER Model 2210	RESISTANCE @ AIRFLOW VOLUME (inches w.c. @CFM)  .04"@600	SHIPPING WEIGHT 18 lbs.	FILTERING MEDIA AREA 31.4 sq. ft.	UPGRADE MEDIA Model 213	RESISTANCE @ AIRFLOW VOLUME (inches w.c. @CFM)  .06"@600 .20"@1400 .09"@800 .25"@1600 .12"@1000 .30"@1800 .16"@1200 .35"@2000	SHIPPING WEIGHT 19.2 lbs.	FILTERING MEDIA AREA 30 sq. ft.
MEDIA AIR CLEANER Model 2410	.05"@600 .15"@1400 .07"@800 .19"@1600 .09"@1000 .22"@1800 .12"@1200 .27"@2000	17 lbs.	28.3 sq. ft.	UPGRADE MEDIA Model 413	.06"@600 .22"@1400 .09"@800 .26"@1600 .12"@1000 .31"@1800 .17"@1200 .37"@2000	18.4 lbs.	26.8 sq. ft.



# **APRILAIRE MODEL 2210/2410 MEDIA AIR CLEANERS**







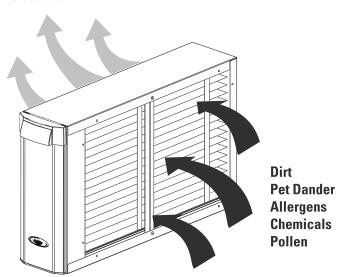
Outlet Side Furnace Connection

Front

Inlet Side Return Duct Connection

Dimension	Description	Model 2210	<b>Model 2410</b>	
Α	Outlet Opening Height	19.75" (502mm)	15.44" (392mm)	
В	Outer Housing Depth Without Door	25.38" (645mm)	28.06" (713mm)	
С	Outlet Opening Width	21.19" (557mm)	23.88" (625mm)	
D	Unit Width	6.75" (254mm)	6.75" (254mm)	
E	Outer Housing Depth With Door	27.38" (679mm)	30.06" (749mm)	
F	Inlet Opening Width	21.19" (502mm)	23.88" (606mm)	
G	Inlet Opening Height	19.75" (546mm)	15.44" (392mm)	
Н	Unit Height	22.06" (560mm)	17.75" (451mm)	

Clean Air



## **REPLACEMENT MEDIA**

MODEL 2210 - APRILAIRE PART # 213 MODEL 2410 - APRILAIRE PART # 413

RESEARCH PRODUCTS RESERVES THE RIGHT TO CHANGE SPECIFICATIONS WITHOUT NOTICE.