

Specifications

DESCRIPTION

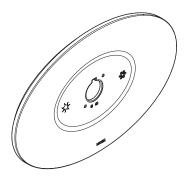
- Brass construction various finishes identified by suffix
- Designed to allow replacement of a 2 or 3 handle tub/shower valve
- Installation requires a minimum clearance of 6" between horizontal € (critical level) and spout outlet €
- Fits all 1 handle tub/showers with 7" escutcheon

STANDARDS

 Designed and manufactured to comply with the requirements of: ASME A112.18.1/CSA B125.1 and all requirements referenced therein

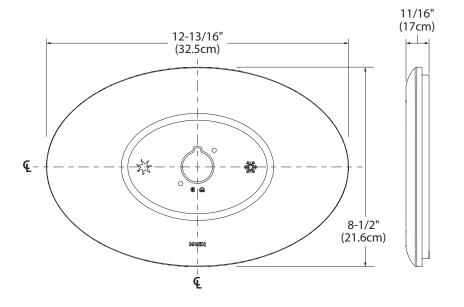
WARRANTY

· Warranted for one year against material or manufacturing defects

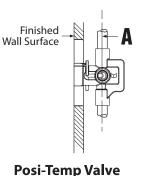


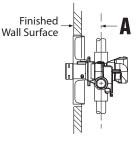
Shower Escutcheon

<u>Model</u>	<u>Finish</u>
178755	Chrome
178755BN	Brushed Nickel
178755ORB	Oil Rubbed Bronze



If dimension A in the diagrams below exceeds 2" for Posi -Temp valves or 1- 5/8" for Moentrolvalves a valve extension kit will be required. Please order the 96945 series kit for Posi -Temp valves and the 137347 series kits for Moentrolvalves (must designate finish)





Moentrol Valve

CRITICAL DIMENSIONS

(DO NOT SCALE)

SPC21259 5000047123

B/17/2021