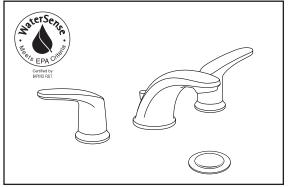


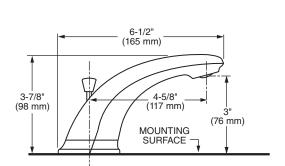
COLONY® PRO TWO-HANDLE WIDESPREAD LAVATORY FAUCET

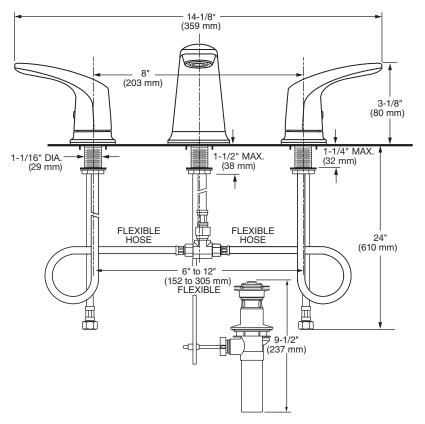


MODEL NUMBER:

- ☐ 7075.800 Widespread Lavatory Faucet Metal Lever handles. Metal pop-up drain.
- ☐ 7075.802 Centerset Lavatory Faucet Metal lever handles. 50/50 Pop-up drain.

7075.800 Shown





GENERAL DESCRIPTION:

Flexible hose connections for 6" to 12" (152 mm to 305mm) installations. 1/4 turn washerless ceramic disc valve cartridges. Metal spout. Inlet shanks and 24" stainless steal braided flexible supply hoses with 3/8" compression connectors. 1.2 gpm/4.5 L/min. maximum flow rate.

PRODUCT FEATURES:

Ceramic Disc Valve Cartridge: Assures a lifetime of drip-free performance.

Exclusive Speed Connect Mounting System:

Handles and hoses are pre-assembled.

No assembly required.

Lead Free: Faucet contains ≤ 0.25% total lead content by weighted average.



EPA WATERSENSE*

CERTIFIED

SUGGESTED SPECIFICATION

Two-handle widespread lavatory faucet shall feature flexible hose connections for 6" to 12" installations. Shall also feature 1/4 turn washerless ceramic disc valve cartridges. Fitting shall be American Standard Model #7075 .8_____

© 2017 AS America, Inc. Rev. 7/17



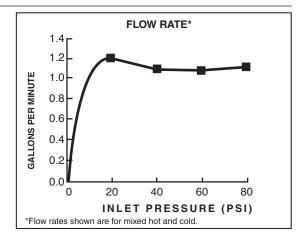
COLONY® PRO

TWO-HANDLE WIDESPREAD LAVATORY FAUCET WITH LEVER HANDLES

CODES AND STANDARDS

These products meet or exceed the following codes and standards:

ANSI A117.1 ASME A112.18.1 CSA B125.1 NSF 61/Section 9 NSF 372



		Finish Options		
Product		Polished Chrome	Legacy Bronze	PVD Brushed Nickel
Number	Description	002	278	295
7075.800	Colony PRO Two-Handle Widespread. Metal Lever handles. Metal pop-up drain.			
7075.802	Colony PRO Two-Handle Widespread. Metal Lever handles. 50/50 pop-up drain.			

Meets the American Disabilities Act Guidelines and ANSI A117.1 Requirements for the physically challenged.

PART OF LIXIL

© 2017 AS America, Inc. Rev. 7/17