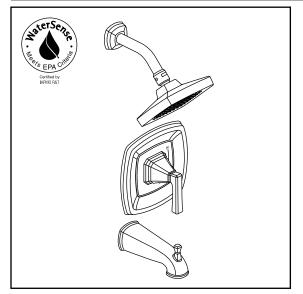
Crawford[™]



PRESSURE BALANCE BATH/SHOWER FITTING WITH WATER-SAVING SHOWERHEAD



TU612508 Bath/Shower Trim Shown

GENERAL DESCRIPTION:

SHOWERHEAD

Water-saving single function 5-13/16" (147 mm) square showerhead offers 30% water savings at maximum 1.8 gpm / 6.8L/min. flow rate.

WALL TUB SPOUT

Metal slip-on diverter spout.

WALL VALVE TRIM

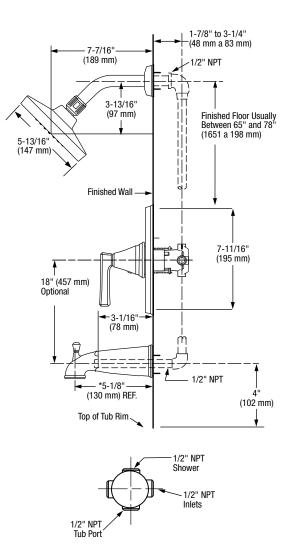
Available with metal lever handle. Metal wall escutcheon.

MODEL NUMBER:

TRIM KITS:

- □ TU612508 Crawford BATH/SHOWER Trim Kit Lever handle. Water-Saving showerhead. LESS valve body.
- □ TU612507 Crawford SHOWER ONLY Trim Kit Lever handle. Water-Saving showerhead. LESS valve body.

For use with RU101 Flash Pressure Balance Valves. See reverse side for available Rough Valves.



SUGGESTED SPECIFICATION

Bath/shower fitting shall feature square rain showerhead with Max. 1.8 gpm / 6.8L/min. flow rate. Fitting shall be: American Standard - Trim Kit Model # TU6125_.___ and Valve Body Model # RUXXX. Valve sold sperarately.

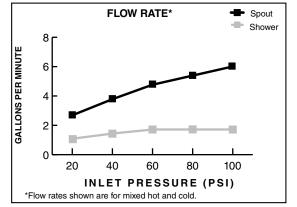


Crawford[™] PRESSURE BALANCE BATH/SHOWER FITTING WITH WATER-SAVING SHOWERHEAD

CODES AND STANDARDS

These products meet or exceed the following codes and standards:

ASSE 1016/ASME A112.1016/CSA B125.16 ASME A112.18.1 CSA B125.1



		* TRIM & ROUGH MUST BE ORDERED SEPARATELY.	Finish Options		
TRIM KITS *	Product		Polished Chrome	PVD Brushed Nickel	Matte Black
	Number	Description	002	295	243
	TU612508	Bath/Shower Trim Kit. Metal lever handle. Water-Saving showerhead. LESS valve body.			
	TU612507	Shower Only Trim Kit. Metal lever handle. Water-saving showerhead. LESS valve body.			

DIES	Product Description	Without Screwdriver Stops	With Screwdriver Stops
^{-lash™} ROUGH VALVE BO	Rough Valve Body. Universal* inlets/outlets.	RU101	RU101SS
	Rough Valve Body. Stub-out inlets/outlets for Press-Fit Fittings.	RU102	RU102SS
	Rough Valve Body. PEX inlets/Universal outlets for Crimp Ring PEX system (ASTM F1807).	RU107	RU107SS
	Rough Valve Body. PEX Elbow inlets/Universal outlets for Crimp Ring PEX system (ASTM F1807).	RU107E	RU107ESS
	Rough Valve Body. PEX inlets/Universal outlets for Cold Expansion PEX system (ASTM F1960).	RU108	RU108SS
	Rough Valve Body. PEX Elbow inlets/Universal outlets for Cold Expansion PEX system (ASTM F1960).	RU108E	RU108ESS
	Rough Valve Body. CPVC inlets/Universal outlets.	RU109	RU109SS

TIONAL	Product Number	Product Description Deep Rough-In Kit
OF	M970649-YYY0A	Deep Rough-In Kit



Meets the American Disabilities Act Guidelines and **ANSI A117.1** Requirements for the physically challenged.